



APR 101

21st CCLC Annual Performance Report Series Reporting for the 2022-2023 Program Year January 23rd and 24th, 2023



APR 101, 2022-2023 Program Year

Welcome!

Please Enter your Name, Role with 21st CCLC, and School/District in the Chat box

For fun: Answer in the chat- Where was this picture taken?







- APR Series
- What is the APR
- Data Reporting
- Where to Focus
 Now
- Unique Scenario
- Timeline
- QA











APR Series

The APR Series for 2022-2023

This series will be *ongoing*

- → Today- introduction to the report for those new to 21st CCLC or returning after a couple years off
- → Start monthly meetings to go more in depth into material in the APR
- → Will offer APR system trainings throughout the Spring







Introduction to the Annual Performance Report



What is the Annual Performance Report?

The Annual Performance Report...

- ✓ Is the Federal Reporting each 21st CCLC funded center completes related to their programming each year
- Helps us (as recipients of this federal funding) tell the story of 21st CCLC to Congress
- MISSION CRITICAL for continued 21st CCLC funding





What's the APR (cont)

How is the APR determined?

GPRA= Govt Performance and Results Act

Identifies Outcomes for **APR** and requires additional data collection as determined by ED





What's included?

What data is reported in the APR?

Data about what took place with the 21st CCLC funds (Process)

Data about the results of participation in the program (Outcomes)





Where do Sites Report Data?

21st CCLC Data Reporting System

ADE built a system last year to collect this data from sites

Accessible through ADEConnect

System training in the coming months











Let's Look at the Data Elements Collected

Want in Depth on each data element as we go along?

→ 21st CCLC Annual Performance Report: Reporting Guide v 2.0









Process Data									
Grantee Info	 Sites provide center level contact details Narrative section 								
Partnerships									
Activities	Center Contact Details								
Staffing	Contact Person First Name Contact Person Middle Name								
Family Engagement	Contact Person Last Name Phone Number								
Participation	Email								





Process Data									
Grantee Info		Sites report on all External Partnerships, including							
Partnerships	t	type and value of Partnership Partnership							
Activities			<u>Estimated</u> Value of	<u>Paid</u> partially with 21 st	<u>Type</u> 1. Non-profit				
Staffing		<u>Partnership</u>	Partnership	<u>CCLC</u> <u>funds?</u> Yes/No	2. For profit 3. Vendor				
Family Engagement		Partial Pay Ex 1: City of Tucson Parks and Rec	\$2,240	Yes	4. Volunteer Non-profit				
r anniy Engagement		Partial Pay Ex 2: Parent Education Program, Inc.	\$1,061.92	No	Vendor				
Participation		Ex 3: Raytheon	\$ 2,000	No	For profit, Volunteer				





S

15

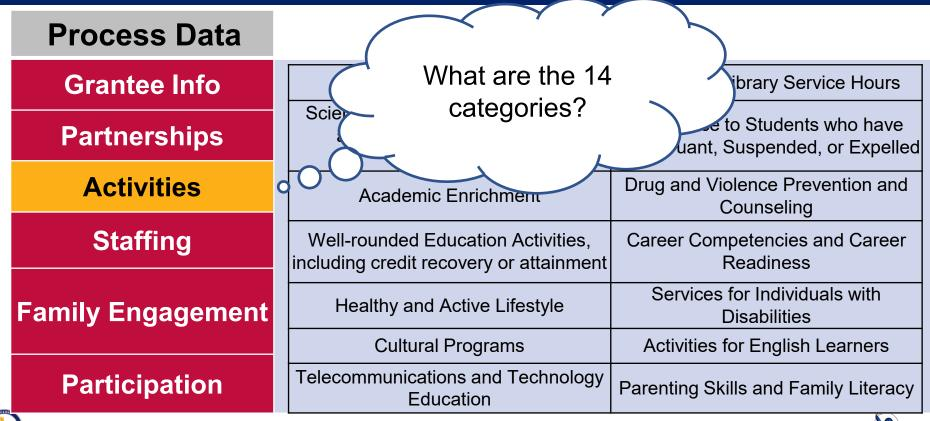
Process Data				
Grantee Info		•	ported into on	e of 14
Partnerships	categorie		and Academ	ic Year (Fall +
Activities	Spring)	Summer Activity Type	How many	How many total hours
Staffing		Activity Type	participants attended this Activity during the term (Summer)?	of this Activity did you offer during the term (Summer)?
Family Engagement		Literacy Education Science, Technology, Engineering, and	0	0
Participation		Mathematics, including Computer Science		

O

16

APR 101



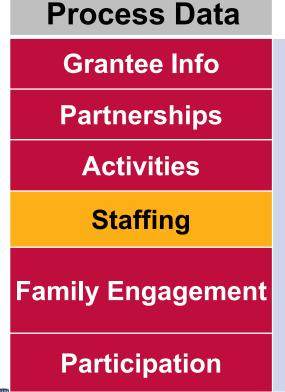


GPRA Update



Process Data								
Grantee Info	Identify who staffed by adding into one of 9							
Partnerships	 categories Identify if staff was paid through 21st CCLC funds 							
Activities	 or another source Reported for Summer and Academic Year (Fall Spring) 							
Staffing								
Family Engagement								
Participation								
	APR 101							





Administrators

School Day Teachers

Other Non-Teaching School Staff

Subcontracted Staff

Parents

College Students

Community Members

High School Students

Other



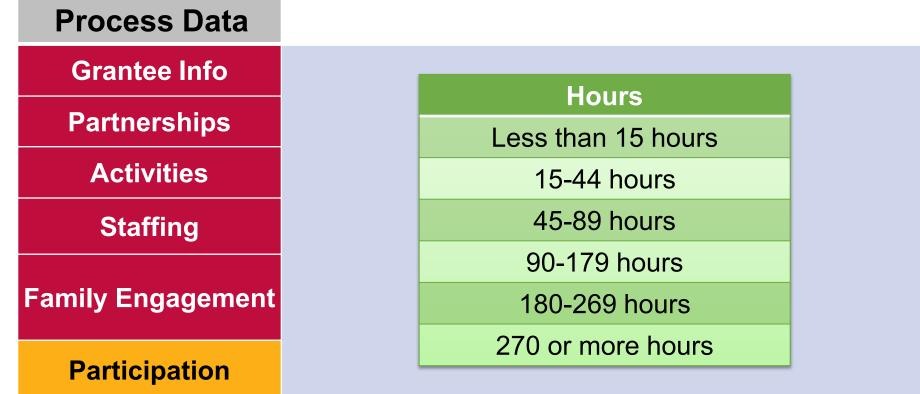


Process Data			
Grantee Info	FAMILY MEMBERS AND FAMILY ENGAGEMENT	Summer	Academic Year(Fall&Spring)
Partnerships	How many adult family members of the PreK-5th	0	0
Activities	Grade students in your 21st CCLC program participated		
Staffing	in your Family Engagement offerings?		
Family Engagement	How many adult family members of the 6th-12th Grade students in your 21st CCLC program participated in your Family Engagement	0	0
Participation	offerings? Total	0	0
)			APR 101



Process Data	
Grantee Info	
Partnerships	Reported by ADE using 21 st CCLC attendance
Activities	 data submitted to AzEDS Aggregate numbers, no student level data
Staffing	reported to feds
Family Engagement	Includes breakdowns by demographics, grade level, and hourly dosage band
Participation	
	APR 101 21





APR 101



Process Data- Review

	What Reported	Who Reports	Reported by terms (Summer + Academic) or whole year?
Grantee Info	Basic Contact info, Narrative	Site (with some autofill from ADE)	Whole Year
Partnerships	Partnerships, including value and type	Site	Whole Year
Activities	Types of Classes/Activities offered in program	Site	By Terms
Staffing	Types of staffing/personnel	Site	By Terms
Family Engagement	Aggregate numbers of adult family members by grade bands	Site	By Terms
Participation	Aggregate student participation data by various breakdowns/demographics	Site puts attendance into SIS; SIS to AzEDS; ADE into 21 st CCLC APR Data Reporting System	By Terms
		, , , , ,	APR 101

21 CCLC 23









Who Reports Outcomes

All students grades 1-12 reported for Outcomes

Outcomes for all students who participate 1 or more hours

Outcomes questions narrowed to scope of GPRA grades asked

 If GPRA measure only asks about grades 1-5, will only report this GPRA for grades 1-5



What are the GPRAs?

GPRA 1- State Assessment	Percentage of students in grades 4–8 participating in 21st CCLC programming during the school year and summer who demonstrate growth in reading/language arts on state assessments. Percentage of students in grades 4–8 participating in 21st CCLC programming during the school year and summer who demonstrate growth in mathematics on state assessments.
GPRA 2- GPA	Percentage of students in grades 7-8 and 10-12 attending 21st CCLC programming during the school year and summer with a prior-year unweighted GPA of less than 3.0 who demonstrated an improved GPA.
GPRA 3- School Day Attendance	Percentage of students in grades 1-12 participating in 21st CCLC during the school year who had a school day attendance rate at or below 90% in the prior school year and demonstrated an improved attendance rate in the current school year.
GPRA 4- In-School Suspension	Percentage of students in grades 1-12 attending 21st CCLC programming during the school year and summer who experienced a decrease in in-school suspensions compared to the previous school year.
GPRA 5- Teacher Survey	Percentage of students in grades 1-5 participating in 21st CCLC programming in the school year and summer who demonstrated an improvement in teacher reported engagement in learning.



Outcomes Data- Review

	What Reported	Who Reports	Reported by <mark>terms</mark> (Summer + Academic) or whole year?
Student Data to report Outcomes below:	Student level Outcome reporting, broken down by grade level	ADE populates student list into System from attendance	Whole Year- Student Level
Outcomes- State Assessment	AzM2 growth data for reading and math, grades 4-8	ADE	Whole Year- Student Level
Outcomes- GPA	Student GPA last year and this year, grades 7-8 & 10-12	Site	Whole Year- Student Level
Outcomes- School Day Attendance	rates last year and this year	ADE	Whole Year- Student Level
Outcomes- In-School Suspension	data last year and this year	Site	Whole Year- Student Level
Outcomes- Teacher Survey	via School Day Teacher Survey	Site	Whole Year- Student Level

APR 101



Spotlight on: Teacher Survey

Teacher Survey for the APR

- 3 questions
- One survey per student who attends program 1 or more hrs
- Survey of school day teacher







Teacher Survey- Questions

1) While this student was in your regular school day class, assess their change in Class Participation.							
Did not need to improve	Improved	Decreased					
2) While this student was in your regular school day class, assess their change in Positive Classroom Behavior.							
Did not need to improve	Improved	Remained the same	Decreased				
3) While this student was in your regular school day class, assess their change in Positive Peer Relationships.							
Did not need to improve	Improved	Remained the same	Decreased				





Teacher Survey- When/how to collect?

- Templates on our website, can also put into online system
- **Timelines and strategies** up to school/district
- Ideas?
- **Survey Month**
- **Trickle out**
- Start with summer or attendees who left



21st CCLC Annual Performance Report Teacher Survey-Teacher Reported Student Engagement



Student Name:

Please complete this survey for the student listed above in your school day classroom, reflecting on the entire time the student was in your class this year.

For each question, consider if the student did not need to improve in this engagement area (i.e., already satisfactory level of engagement for this guestion), showed improved engagement over time, remained at the same level of engagement throughout, or decreased in their engagement over time. This survey is required to maintain federal grant funding for the 21st CCLC grant. Thanks for your efforts.

- 1) While this student was in your regular school day class, assess their change in Class Participation.
 - Did not need to improve
 - Improved
 - Remained the same
 - O Decreased

2) While this student was in your regular school day class, assess their









What Do I Need to Focus on Today?



Getting Ready for Data Reporting

How can I get ready to report APR Data?

Reporting window= open in April

Now is the time to start getting data organized

- Look at Reporting Guide
- Look at Templates and start to report for Summer 2022
- Confirm attendance is flowing into AzEDS accurately





Where Do I Get Started?

- Determine APR data collection policies
 - Things to consider:
 - → Grade levels served (not every Outcome for every grade level)
 - → If applicable, Teacher Survey strategy
 - → Who has/needs access to data- especially In-School Suspension Data
 - \rightarrow Who will be responsible for each aspect?
 - → Review data you have- SOC a great resource!





Unique Scenario- Multiple Cycles

Unique Scenario: What if I finished out one cycle with summer program in June and started a new cycle in July? Do I have to report the June Summer? How?

- Only applies to you if:
 - You are in Cycle 18 (year 1) now (FY23)
 - You were in Cycle 14 (year 5C) in FY22
 - You offered a June 2022 Summer program before the end of the FY





Unique Scenario- Multiple Cycles (cont.)

Unique Scenario: What if I finished out one cycle with summer program in June and started a new cycle in July? Do I have to report the June Summer? How?

- Yes, required to report APR data for June program (two different cycles of funding)
- APR Reporting System will have two schools for you to report
 - A drop down to switch between Cycles.
- Ex- You report your Cycle 14 and Cycle 18 school as:
 - Coolest School Ever- 14 (Only June 2022 Summer Program)
 - Coolest School Ever- 18 (July 2022 through May 2023 Program)











APR Due Dates for 2022-2023

Due Dates for APR

- Remember, Data reported in two windows
 - Process Data- Overview of the Grantee, Partnerships, Activities, Staffing, Family Engagement
 - Outcome Data- Student Level Data
- Due Dates
 - Process Data- Due by June 16, 2023
 - Outcome Data- Due by September 15, 2023
 - You cannot report Outcomes Data until Attendance is complete!





Timeline for 2022-2023 APR Reporting

	Mey 202	^{dune 202}	10, 10, 12, 12, 12, 12, 12, 12, 12, 12, 12, 12	448 2023	5eot 202	64 (10) (1) (1) (1) (1) (1) (1) (1) (1) (1) (1	Nov 202	0ec 202	¹⁴¹ 202	Feb 202	Mar 202	40r 2023	May 200	^{June 2055}	141 202.	27 500 C	5501 203
APR Series Meetings									х	х	х	х				х	x
Collect Data for Summer and Academic Year programs	_	Summer	•				Acade	emic Year					•				
Training on data reporting system																-	
Report Process Data for Summer + Academic Year Programs														Due by 6-16-23			
Office Hours for APR Reporting										x	x	x	x	x	x	x	x
Report Outcome Data from sites for Summer Attendees + Academic Year Attendees																	Due by 9-15-23





APR Website

All documents, recordings, and materials on the APR section of our website



Arizona Department of Education Nita M Lowey 21st Century Community Learning Centers (21st CCLC), Title IV, Part B

Annual Performance Report



APR 10

Government Performance Results Act - GPRA. Changes to GPRA and federal reporting on the Annual Performance Report, begining with the Summer 2021 term.

The US Education Department (ED) requires all 21st CCLC grantees to enter Summer and Academic Term data for submission to the U.S. Congress. The data collection template is provided by the ADE.

21st CCLC Annual Performance Report: Reporting Guide v 2.0

APR Guidance and Templates

APR Guidance Documents

GUIDANCE	DATE	LINKS TO GUIDANCE PDF/WORD DOCUMENTS
21st CCLC Annual Performance Report: Reporting Guide v 2.0	January 2023	21st CCLC Annual Performance Report: Reporting Guide v 2.0
21st CCLC APR Data Reporting System Guide	August 2022	21st CCLC APR Data Reporting System Guide
21st CCLC Student Attendance	November 2022	Attendance FAQ



Next in APR Series

Next APR Series Meeting

- \rightarrow End of February, tentatively February 28th
- → Will share Feb date in next monthly calendar blast and share future dates via APR email and APR website

Reach out to us with Questions for next meeting 21stCCLC.DataInbox@azed.gov













Thanks!

