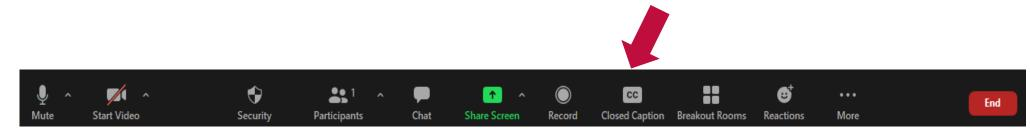


## Exceptional Student Services

## **Special Education Data Updates** ESS Data Management October 19, 2022

## Before we get started, here are a few reminders.

• To enable zoom closed captions, click on the "closed caption" button shown here.




- Please stay muted throughout the presentation.
- Please keep all questions relevant to the topic discussed during the presentation. There will be a Q&A session at the end for general questions.
- This webinar will be recorded and posted on our data management website.
- Please use our survey link to complete our survey to give us ideas for future discussion topics and let us know how we're doing.

## Agenda

- Reminders with Adam Zogut
  - FY22 PEA SPED Child Count Totals Resource Doc
  - ODC Application is Now Open | Phase I Due Soon
- Trending Topics with Adam Zogut and Maria Durazo
  - Data Collection Expectations
  - ODC Phase I Overview
  - Parentally Placed Students
- Out-of-Scope Topics with Maria Durazo
  - High-Cost Child
- Top 3 Integrity Errors with Eric Ashenfelter
  - -40079
  - -40076
  - -40057
- Q&A

## Reminders



### Reminders

### FY22 PEA SPED Child Count Totals Resource Doc

• State of Arizona Special Education child counts (ages 3-21) by school districts only (with geographic boundaries) used for comparing student counts between districts.

0-30 Students	31-150 Students	151-590 Students	590+ Students
Arlington Elementary District	Mohave Valley Elementary District	Gadsden Elementary District	Mesa USD
30	146	588	9913
Fredonia-Moccasin USD	Murphy Elementary District	Apache Junction USD	Tucson USD
29	141	585	6068
Canon Elementary District	Palominas Elementary School District 49	Nogales USD	Peoria USD
28	139	565	4909
Solomon Elementary District	Mingus UHSD	Madison Elementary District	Chandler USD #80
28	136	546	4825
Sonoita Elementary District	St Johns USD	Safford USD	Gilbert USD
28	134	516	4600
Maine Consolidated School District	Fort Huachuca Accommodation District	Sierra Vista USD	Paradise Valley USD
27	132	491	4471
Mcnary Elementary District	Pinon USD	Prescott USD	Deer Valley USD
27	130	487	4139
Congress Elementary District	Willcox USD	Casa Grande UHSD	Dysart USD
26	124	485	3935
Santa Cruz Elementary District	Oracle Elementary District	Saddle Mountain USD	Phoenix UHSD
24	118	480	3365
Bicentennial UHSD	Wilson Elementary District	Fowler Elementary District	Washington Elementary School District
23	118	465	3230
Elfrida Elementary District	Tombstone USD	Catalina Foothills USD	Marana USD
23	116	463	2322

## **Reminders Cont'd**

#### **ESS** October 1 Data Collection Exceptional Student Services

### October 1 Data Collection Application is Now Open

- Opened October 5
- Phase I: Verification Count, Personnel Data & Electronic Signature Due November 16
- SPED07 Report Available on November 22
- Phase II: Reconciliation Due January 18, 2023

# **Trending Topics**



## **Trending Topics**

### **ODC Phase I Overview**

**WHAT:** Submission of Student & Personnel Counts

WHERE: ADE/SIS > ADEConnect > ESS Portal > ESS October 1 Data Collection

WHEN: Verification Count, Personnel Data & Electronic Signature Due November 16

HOW: Determine your student count, gather your full-time equivalency (FTE) counts for personnel.

- **Student Count:** The total number of students with disabilities who were between the ages of 3-21 and enrolled in special education in your school district on October 1 of this current school year.
- **Personnel Count:** The number of FTE personnel employed and contracted to provide special education and related services on or about October 1 of the reporting year. Full-time employees are reported as 1.0 FTE. Part-time employees are reported according to the amount of time they work.

Resources: ODC Manual & Step-by-Step Guide on Phase I Submission

## **Trending Topics**

### **Parentally-Placed Students**

**WHAT:** Submission of Parentally-placed student Counts (Public education agencies with geographic boundaries ONLY)

**WHERE:** ADE/SIS > ADEConnect > ESS Portal > ESS October 1 Data Collection application

**WHEN:** Verification Count, Personnel Data, Parentally-Placed (if applicable) & Electronic Signature Due November 16

**HOW:** Determine your parentally-placed student count

• **Parentally-Placed Student Count:** The total number of all students (general education and SPED) who are between the ages of 3-21, attending K-12 at a non-profit private elementary or secondary schools within the school district's boundaries

**Resources: ODC & PPPSS Power Point** 

# Out-of-Scope Topics Requested




## **Out-of-Scope Topics Requested**

### High-Cost Child

Who oversees it: Program Management

**Contact Information:** 

• <u>Essprogmgt@azed.gov</u>



# Top 3 Integrity Errors

## **Top 3 Integrity Errors**

#### Integrity Error -40079

- Error Message:
  - Resident School ID must be within the District of Residence.
- Common Issue At This Time:
  - Resident School ID reported is the Tuition-Out site.
  - Dates reported for Resident School ID are outside of the enrollment.
- Possible Solution:
  - Verify the Resident School ID reported is the site the student would normally attend if the student was not SPED.
  - Validate the dates reported for enrollment and SPED data using the SPED10 and STUD10 AzEDS Portal Reports.

## **Top 3 Integrity Errors**

#### Integrity Error -40076

- Error Message:
  - SPED Least Restrictive Environment (LRE) Exit Date with Exit Code SPED13 must only be reported on the last in-session day of the reported calendar.
- Common Issue At This Time:
  - Exit Date is not the last in-session date of the reported calendar.
  - Calendar is not certified.
- Possible Solution:
  - Validate dates of the reported calendar in the AzEDS Portal.
  - Validate SPED LRE exit date using SPED10 report in the AzEDS Portal.
  - Certify the calendar.
    - <u>https://www.azed.gov/finance/instructional-calendars-and-august-datacapture-date</u>
    - <u>https://www.azed.gov/sites/default/files/2022/08/Calendar%20Certification%20Instructions.pdf</u>

## **Top 3 Integrity Errors**

#### Integrity Error -40057

- Error Message:
  - One or more schools have been identified as the Main school providing special education. Please contact {Actual1} to determine which school(s) have concurrently reported the Main SPED School Indicator..
- Common Issue At This Time:
  - Self concurrency.
  - Orphan Data from another PEA.
  - Concurrent Primary LRE from another PEA.
- Possible Solution:
  - Check error message in INTEG15 report.
    - Your name only in message indicates self-concurrency or orphan data.
  - Validate one Primary LRE is reported on any date using the SPED10 Report.
  - Use the SPED50 Report to view concurrent dates from another PEA.







# Thank You

#### **ADEConnect Support:**

(602) 542-7378

https://helpdesk.azed.gov

**ESS Data Management:** 

(602) 542-3962

ESSDataMgmt@azed.gov

Subscribe to stay informed Data Management Alerts Data Management YouTube Channel