

FY23 ESS Data Management Overview

Presented by: Adam Zogut



Agenda

- ESS Data Management Homepage
- Student Information System (SIS) & Arizona Education Data

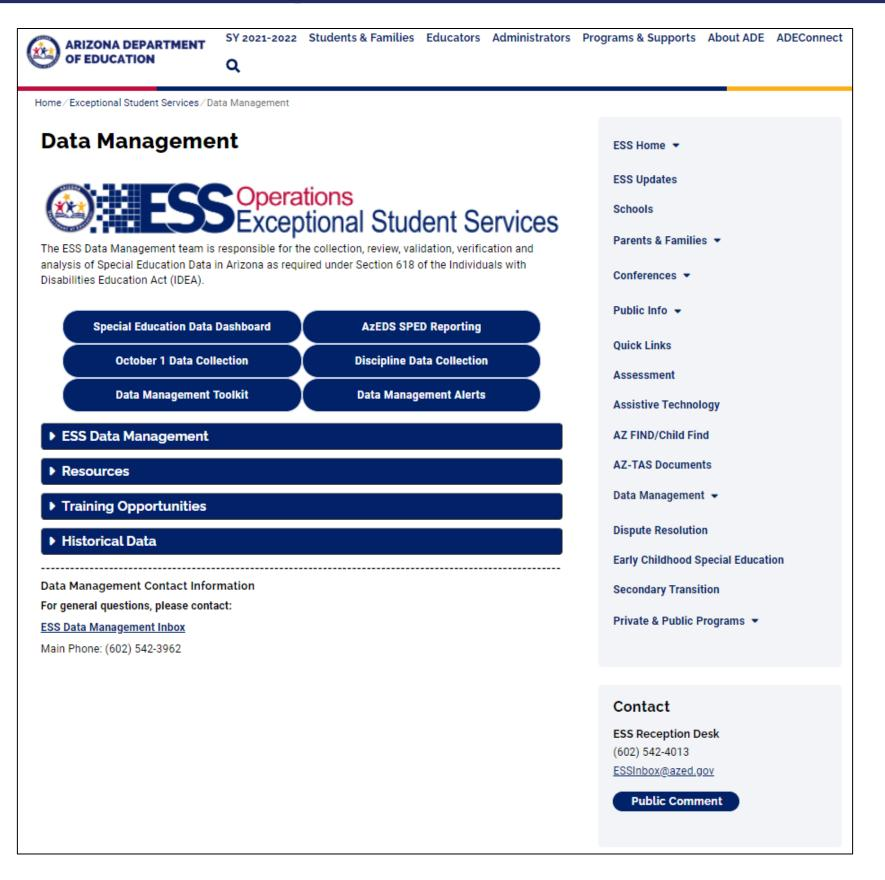
Standards (AzEDS)

- ADEConnect Portal
- Federal Reporting Requirements:
 - October 1 Data Collection (ODC)
 - Discipline Data Collection (DDC)
 - Special Education Data Dashboard (SEDD) New!
- AzEDS Portal
- Support & Resources





ESS Data Management Homepage





ESS Data Management Toolkit

- Most used tools & resources
- All documents are subject to change
- Update as needed





ESS Data Management Toolkit (Cont'd)



ESS Data Management Toolkit

- General Information
 - Introduction to ESS Data Management
 - FY22 Checklist
 - FY22 Year-End Checklist Coming soon!
 - Important Dates
 - Data Reporting Updates
 - YouTube Channel Homepage
- AzEDS
 - Getting Started with SPED Integrity Troubleshooting
 - AzEDS SPED Codes
 - SPED Reports 101
 - SPED Integrity Rules Reference
 - Concurrent Need & Least Restrictive Environment (LRE) Code Eligibility Matrix
 - Concurrent PEA & LRE Code Eligibility Matrix
 - Concurrent Need Eligibility Matrix
 - SPED Exit Validation Matrix
 - Home-based vs. Homeschooled vs. Homebound Guidance Doc
- October 1 Data Collection (ODC)
 - ODC Manual
 - Personnel Blank Report Form
- Special Education Data Dashboard (SEDD) formerly Annual Data Collection (ADC)
 - Documents & Resources Coming soon!
- Discipline Data Collection (DDC)
 - DDC Manual
 - XML Schema
- Other Resources
 - Glossary of Acronyms & Terms
 - Important Links

Note: All documents in the ESS Data Management Toolkit are subject to change.

Please subscribe to our <u>ESS Data Management alerts</u> to stay informed of new and upcoming changes to SPED data reporting.



FY23 Important Dates

OCTOBER 1 DATA COLLECTION (ODC)

- Count Date: October 1, 2021 (*Not a Due Date)
- Open Date: October 6, 2021

PHASE I: PERSONNEL & VERIFICATION COUNT

- Verification Count, Personnel Data & Electronic Signature Due: November 17, 2021, by 5pm
- Verification count and/or personnel data can be submitted/modified anytime between October 6 - November 17, 2021

PHASE II: RECONCILIATION

- Reconciliation Due: January 18, 2022, in AzEDS by 5pm
- The SPED07 report will be available November 22, 2021, and the report will update daily after AzEDS integrity processing runs, until the final reconciliation due date
- Continue checking the SPED07 report on a regular basis during this time, even if your PEA's counts reconcile early in the process
- The preliminary final SPED07 report will be based on the data in AzEDS at the time of the reconciliation due date

PHASE III: NON-RECONCILIATION

- Open Date: April 13, 2022
- Non-Reconciliation Due: May 25, 2022
- PEAs that do not reconcile will be required to complete this phase and ADEConnect users will be notified via email
- TIPS TO AVOID PHASE III
 - Start Early
 - Check Reports Regularly
 - Utilize ESS DM ODC Resources
 - Solve Integrity Errors Quickly

DATA SURVEYS

IDEA STATEMENT OF ASSURANCES

*All PEAs need to submit a Statement of Assurance before submitting data to any of the ESS Data Collection & Reporting Applications or approval of IDEA Grant applications in FY23.

Open Date: April 13, 2022

Close Date: June 17, 2022

PARENTALLY PLACED PRIVATE SCHOOL STUDENT SURVEY

Open Date: May 18, 2022
 Close Date: August 3, 2022

SPECIAL EDUCATION DATA DASHBOARD (SEDD)

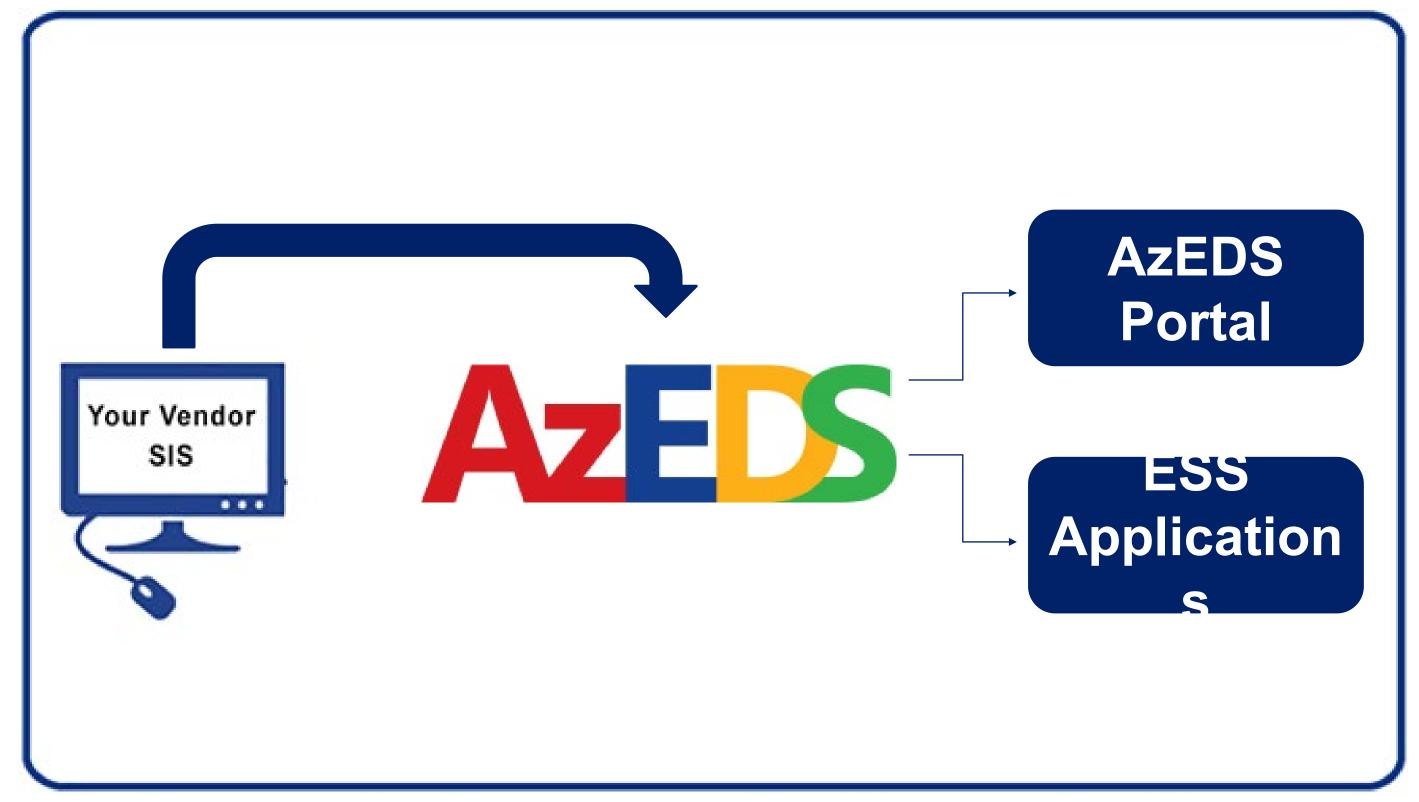
- Open Date: May 18, 2022
- Exit Data Due: July 15, 2022, by 5pm
- SEDD Data Validation Due: July 20, 2022, by 5pm
 - Data to be housed:
 - Exit
 - Discipline
 - Personnel
 - Parentally Placed Students
 - Preschool Transition Data Collection
 - Report of children who participated in the Arizona Early Intervention Program (AzEIP) under IDEA Part C and whether they received a smooth transition to IDEA Part B. Electronic signature required.
- Coming in Fiscal Years 2023 and 2024
 - Indicator data
 - PEA Determinations
 - Risk Analysis

DISCIPLINE DATA COLLECTION (DDC)

- Open Date: January 31, 2022
- Close Date: July 15, 2022, by 5pm
 - ESS portal application used to collect disciplinary incident data for students with disabilities and will populate the discipline report.

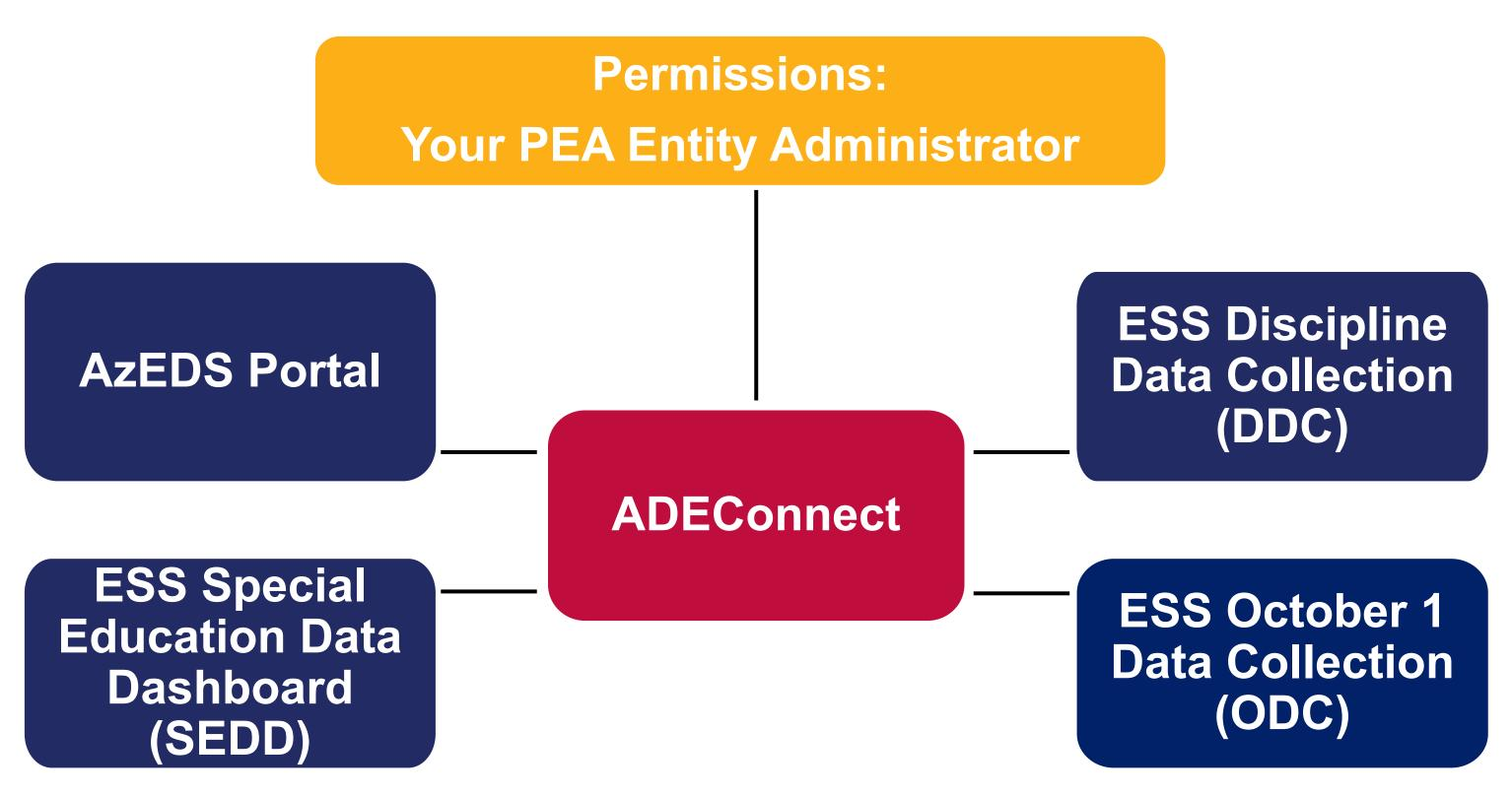


Your Vendor SIS & AzEDS





ADEConnect Portal





ADEConnect Portal

ODC & SEDD Roles:

- LEA User
- LEA Signer

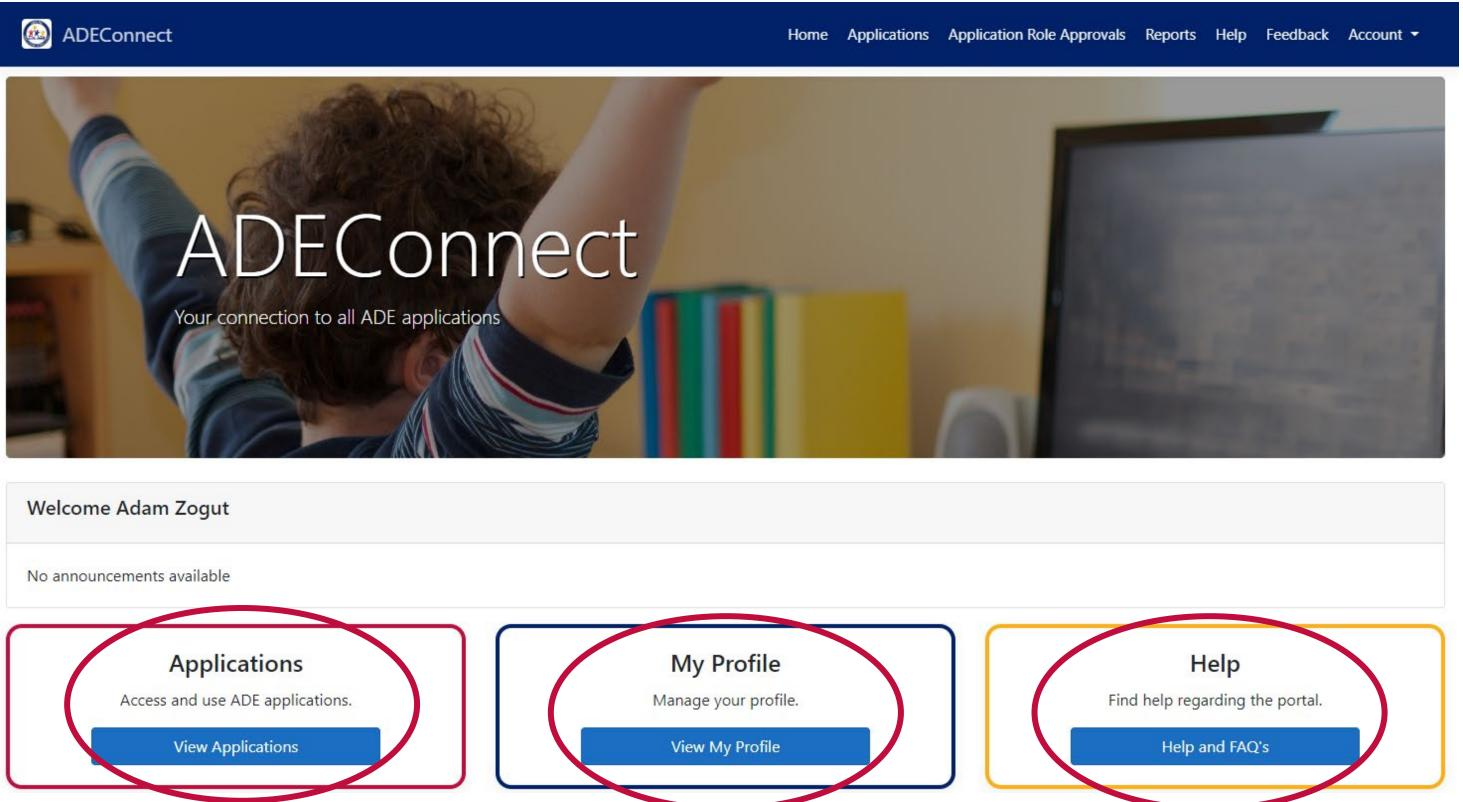
DDC Roles:

- Edit
- Read
- LEA Signer (Different from ODC and SEDD)



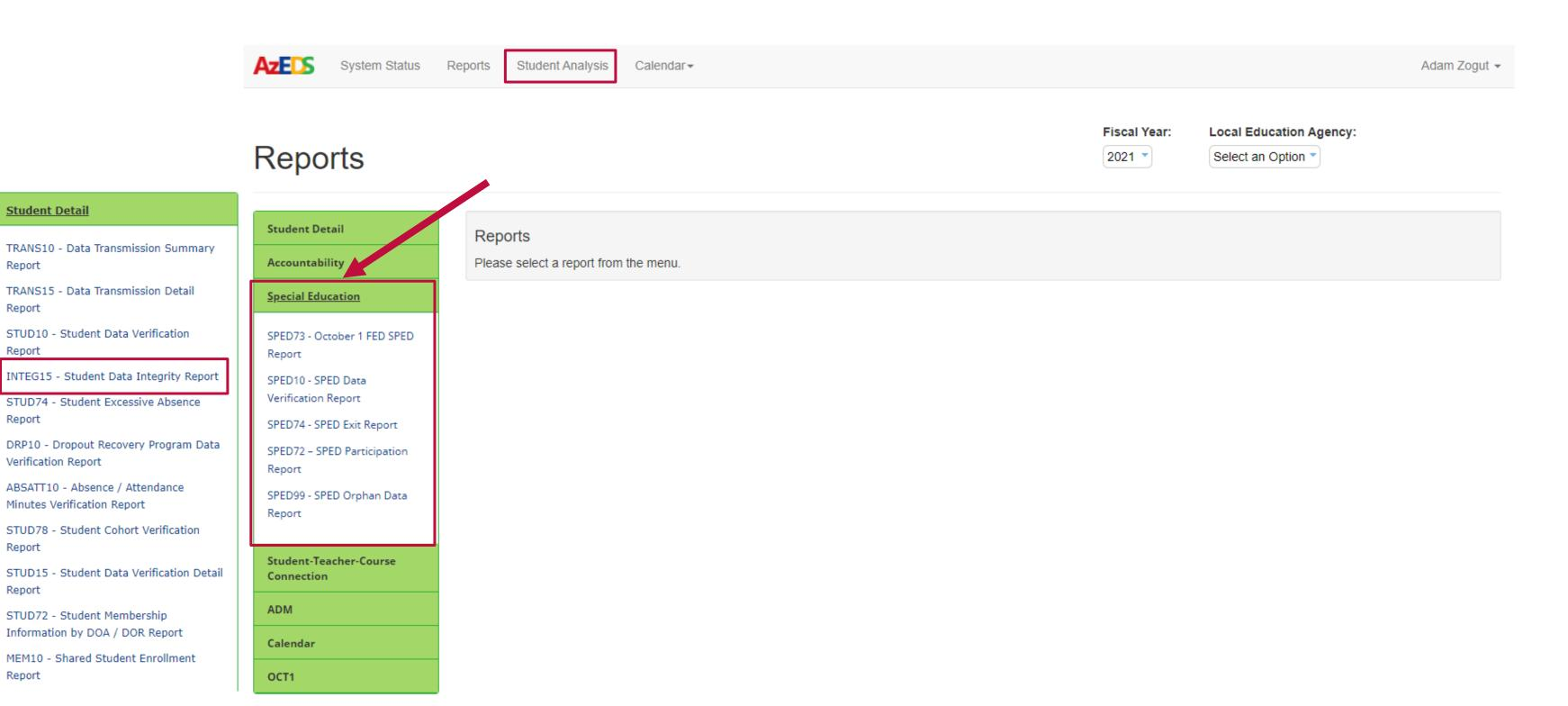


ADEConnect Portal





AzEDS Portal





Student Detail

Report

Report

Report

Report

Report

Report

Report

Verification Report

Minutes Verification Report

STUD72 - Student Membership

SPED Reports 101



AzEDS

SPED Reports 101

What report should I use?

With all the ADE reports available, you may be asking yourself this often when working on ESS Data Management requirements. This document provides a description of the reports related to Special Education to help determine when to use them and where they are located.

ADEConnect Portal

AzEDS Portal



ESS Special Education Data Dashboard

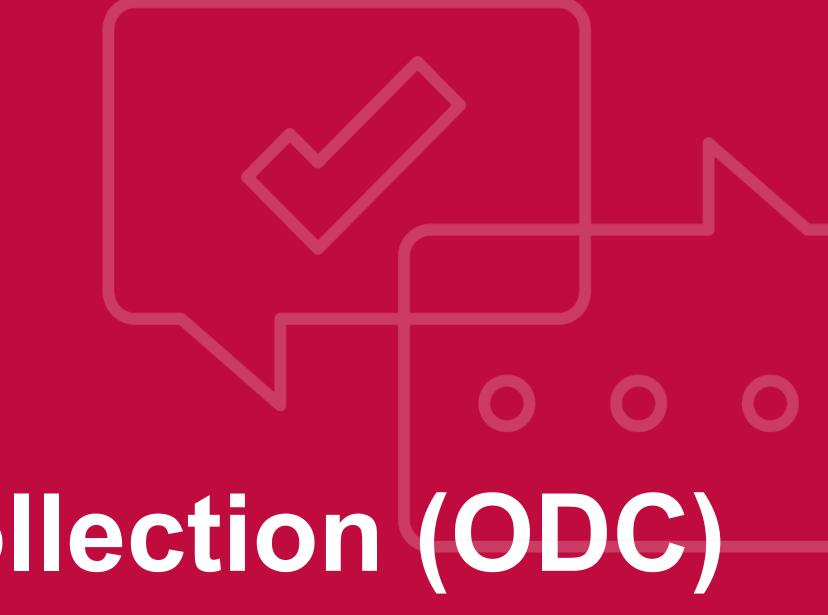
AzEDS Portal

- **SPED10** SPED Data Verification Report Verify raw data uploaded to AzEDS, **pre-integrity**. Updated: Up to 1 hour after your Student Information System syncs with AzEDS.
- SPED11 Preschool Outcomes Report Verify raw data for preschool outcomes uploaded to AzEDS, pre-integrity.
- **SPED50** SPED Concurrency Report Shows only concurrently reported SPED Primary LRE Entry and Exit Dates reported by another PEA to aid collaboration in correcting the concurrency. Updated: Daily after integrity processing.
- SPED72 SPED Participation Report filtered by DOA or DOR View student's SPED need(s) and Least Restrictive Environment (LRE), post-integrity. Details if student is passing/failing SPED/Fed SPED Integrity. Updated: Daily after integrity processing.
- SPED73 October 1 FED SPED Report filtered by DOA or DOR Verify SPED students served on October 1 for Census. Students are categorized in three sections: Included in October 1 count, excluded due to failing FED SPED and/or Membership Integrity, and unknown error pool. Updated: Daily after integrity processing.
- SPED74 The SPED Exit Report shows student exit data to determine valid exits for the Special Education Data Dashboard (SEDD). Data within the report is by District of Residence only and displays students ages 13-22 based on Calculated Age for Exit. This report will outline each condition to be a valid exit for SEDD and provide feedback for any condition not met. Updated: Daily after integrity processing.
- SPED99 The Orphan Data Report shows SPED records reported to AzEDS that are not associated with an enrollment. This commonly occurs when enrollments are deleted and SPED data remains, typically resulting in concurrency errors. Updated: Daily after integrity processing.

ADEConnect role needed to request access to these reports: AzEDS Data Coordinator – SPED Reports.



FY23 ESS Data Management Overview



October 1 Data Collection (ODC)

October 1 Data Collection (ODC)

- Federal requirement under Individuals with Disabilities Education Act (IDEA) Section 618.
- Includes:
 - Census
 - Personnel
 - Electronic signature required
 - Data is reported to the Office of Special Ed (OSEP)





October 1 SPED Census

 Used to verify the unduplicated count of students receiving special education and related services on October 1 ages 3-21

Used to determine base funding for all PEAs in Federal Part B allocations





October 1 Data Collection - Phases

Phase I

- October 1: Count your SPED students
- Student verification and personnel counts due in ESS ODC application with electronic signature

Phase II

- Reconciliation begins
- SPED07 report available
- SPED data due in AzEDS
- Reconciliation due
- ADE submits data to OSEP

Phase III

- Non-Reconciliation begins
- Submission due in ESS ODC application



October 1 Data Collection – Personnel

- Fully certified or not
- Providing SPED/related services
- Full-Time Equivalency (FTE)
- Three Sections:
 - Teachers
 - Paraprofessionals
 - Related service providers






October 1 Data Collection – Strategies

Child Count:

- ✓ Start early and get your team involved
- ✓ Save all documentation
- ✓ Develop a plan to avoid non-reconciliation
- ✓ Check reports regularly

Personnel:

- ✓ Work with Human Resources
- ✓ Double-check FTE calculations





FY23 ESS Data Management Overview



Discipline Data Collection (DDC)

Discipline Data Collection (DDC) - Overview

- Disciplinary incident data for students with disabilities
- ESS Special Education Data Dashboard (FY24)
- Manually submit incident data or use the XML upload feature
- Discipline Data Collection Webinar



DDC Application

Accessed through the ESS Portal under ADEConnect

ADEConnect permissions:

ESS DDC: Edit

ESS DDC: Read

ESS DDC: LEA Signer

 If no disciplinary incidents at a school; users can certify through the "Year-End Data Certification" option



XML Upload Feature


- Student Information Systems (SIS) > XML template
- Coordinate with vendors to implement extracts into a format for the DDC tool to use

 Uploads delete all the data at one or multiple schools and puts new data into the system



Data Collection Strategies

- Student Information Systems (SIS) > XML template
- Coordinate with vendors to implement extracts into a format for the DDC tool to use
- Uploads delete all the data at one or multiple schools and puts new data into the system





FY23 ESS Data Management Overview

Special Education Data Dashboard (SEDD)




Special Education Data Dashboard (SEDD)






- Exiting Data (AzEDS)
- Preschool Transition
- Students Without Disabilities



FY23 Improvements:

- SPP/APR Indicators
 - Indicator 1: Graduation
 - Indicator 2: Dropout
- Assessments
- Least Restrictive Environment (LRE)
 - Based on October 1
- Personnel
 - Based on October 1



FY24 Improvements:

- Discipline
- Preschool Outcomes
- SPP/APR Indicators
 - Indicator 4: Discipline
 - Indicator 7: Preschool Outcomes
 - Indicators 5 and 6: LRE
- PEA Determinations & Risk Analysis
- Data Visualization




FY23 ESS Data Management Overview

Closing Remarks



Key Takeaways

- 1. Start Early
- 2. Create a system
- 3. Understand the reports
- 4. View trainings





Support & Resources

ADEConnect Support:

(602) 542-7378

ESS Data Management:

(602) 542-3962

Subscribe to stay informed:

- Data Management Alerts
- Data Management YouTube Channel

