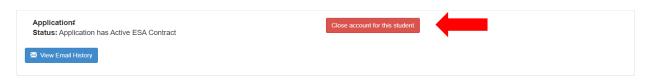
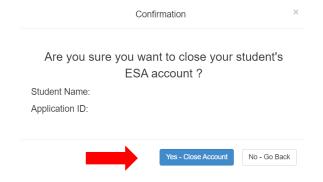
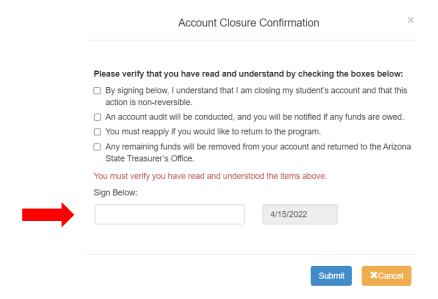
## Closing your Student's Empowerment Scholarship Account



1. Inside the ESA portal, click "Close account for this student" button. If you have more than one student, double-check that you're selecting the correct account!



2. You'll need to indicate once more that you would like to close the account.



3. If you agree with each statement, check each box and sign in the space indicated.

Application#
Status: The ESA Application has been closed - Parent Withdraw
Closed Date:4/15/2022 10:56:06 AM

✓ View Email History

4. You'll receive an email confirmation and the student's status will change in the portal.

## **NOTE:**

An account that has been closed, cannot be reopened. To return to the ESA Program, you'll need to reapply for the student.