

State Performance Plan/ Annual Performance Report

FFY 2017

# Indicator 3B & 3C

State Assessment Participation Rate in ELA and Math

State Assessment Proficiency rate in ELA and Math

### Indicator 3B Statewide Assessment Participation Rate

Uses the same data & targets as is used for reporting under Title I of the ESSA

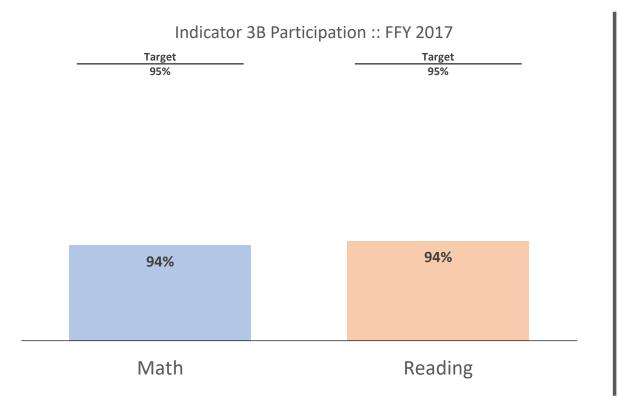
Calculate separately for reading and math

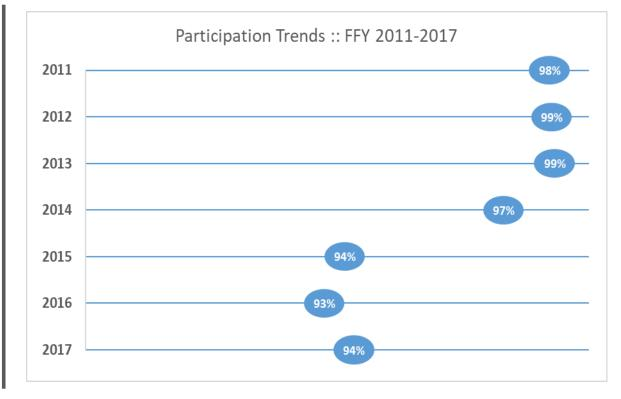
Includes students with IEPs who participated in AzMERIT & MSAA

Includes children with IEPs enrolled for full academic year & those not enrolled for a full academic year.

**Calculation**: % of children w/ IEPs participating ÷ total children w/ IEPs enrolled during the testing window.

# Assessment Participation Rate





Indicator 3C :: Statewide Assessment Proficiency Rate

#### **Calculation:**

 % of children with IEPs scoring at or above proficiency ÷ children w/IEPs receiving a valid score & assigned proficiency level.

#### ESSA:

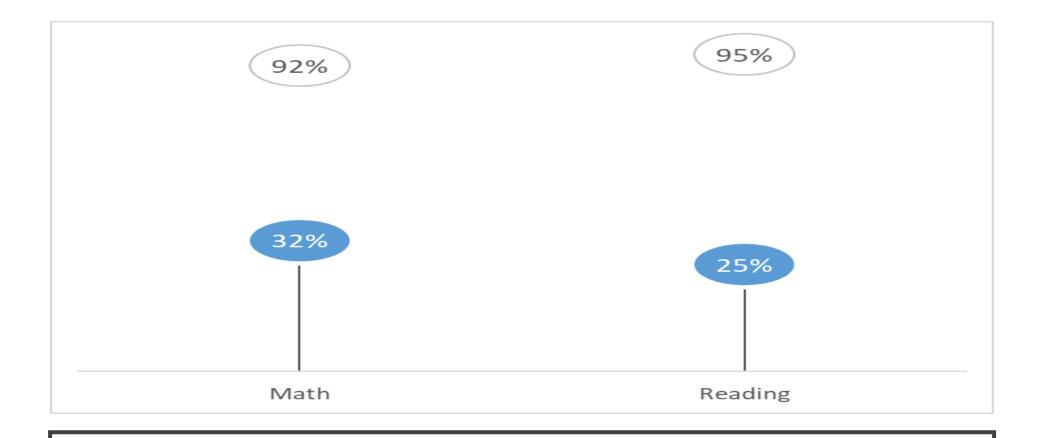
 Data & Targets are the same as reported by State under Title I of ESSA

#### Includes:

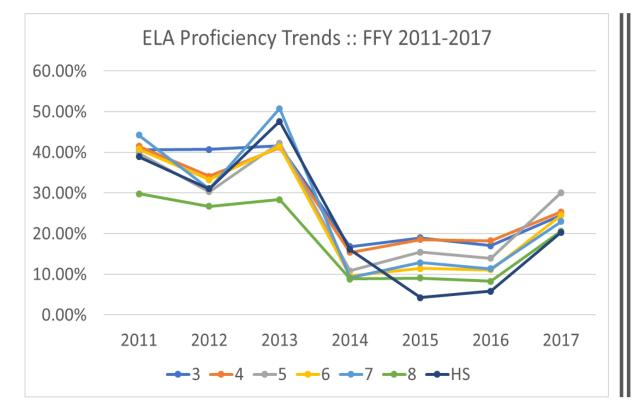
- All ESSA grades assessed (3rd-8th & HS)
- All children w/ IEPs at the time of testing
- All students w/ IEPs who participated in AzMERIT & MSAA

#### **Additional Information:**

• Calculations and targets set separately for reading/language arts & math by grade level



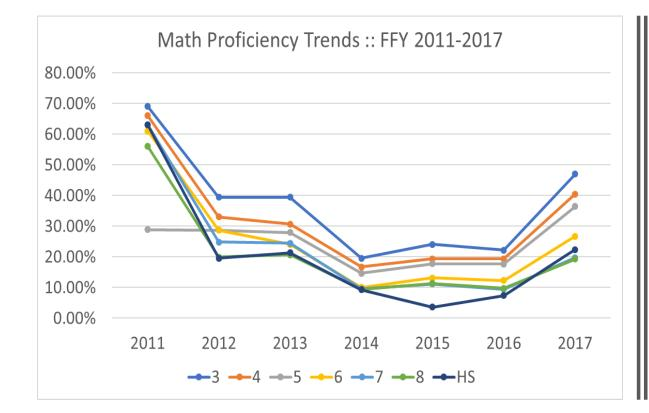
### Assessment Proficiency Rate



Grade	2011	2012	2013	2014	2015	2016	2017
3	40.6%	40.7%	41.6%	16.8%	19.0%	17.0%	24.5%
4	41.5%	34.1%	41.2%	15.4%	18.5%	18.2%	25.3%
5	39.8%	30.3%	42.3%	10.8%	15.4%	14.0%	30.0%
6	40.8%	33.2%	41.5%	9.6%	11.4%	11.0%	24.6%
7	44.2%	31.0%	50.7%	9.1%	12.9%	11.3%	23.0%
8	29.8%	26.7%	28.3%	8.8%	9.1%	8.3%	20.6%
HS	38.9%	31.0%	47.6%	16.1%	4.3%	5.8%	20.3%

# ELA Proficiency by Grade

## Math Proficiency by Grade



Grade	2011	2012	2013	2014	2015	2016	2017
3	69.0%	39.4%	39.4%	19.5%	24.1%	22.1%	46.9%
4	66.0%	33.0%	30.6%	16.7%	19.4%	19.3%	40.4%
5	28.9%	28.7%	27.9%	14.6%	17.7%	17.6%	36.4%
6	61.0%	28.7%	24.1%	10.0%	13.1%	12.3%	26.7%
7	63.0%	24.8%	24.4%	9.6%	11.1%	9.4%	19.8%
8	56.0%	19.9%	20.7%	9.4%	11.4%	9.7%	19.2%
HS	63.0%	19.5%	21.3%	9.3%	3.6%	7.4%	22.3%

### Questions -Comments



# Thank you for your time & commitment

- Chris Brown :: <u>Chris.Brown@azed.gov</u>
- Connie Hargis :: <u>Connie.Hargis@azed.gov</u>

