

Post School Outcomes: Stories Behind the Data





Indicator 14

Measurement of a student's post school engagement

Percentage of youths who are no longer in secondary school, had IEPs in effect at the time they left school, and were:

- enrolled in higher education;
- competitively employed;
- enrolled in postsecondary education or training; or
- some other employment

within one year of leaving high school.

(20 U.S.C. 1416(a)(3)(B))



Categories of Engagement

Category of Engagement	Definition				
Higher Education	 Enrolled full- or part-time Community College (2-year program) College/University (4- or more year program) 1 complete term 				
Competitive Employment	 Average 20 hours a week 90 days (cumulative) since leaving high school Includes military employment Worked for pay at or above the minimum wage while earning customary pay rate Setting with others who are non-disabled where interaction is at a level comparable to co-workers without disabilities who perform the same job description Available benefits and opportunities for advancement as those without disabilities 				
Other Postsecondary Education or Training	 Enrolled full- or part-time Education or training program (e.g., adult education, a vocational-technical school that is less than a 2-year program) 1 complete term 				
Other Employment	 Worked for pay or been self-employed 90 days at any time since leaving high school Includes working in a family business (e.g., farm, store, fishing, ranching, catering services, etc.) 				

Secondary Transition Team's Role in PSO

Provide technical assistance

Training

PSO Focus Group

Monitor PSO data

Targeted outreach

Celebrate PSO achievement



Arizona's 2020 PSO Results



78.6% Response Rate

Statewide Response Rate Goal: 80.0%

6,660

Respondents out of **8,478** Eligible Former Students who had IEPs when they exited by graduating, aging out, or dropping out during the 2018-2019 school year

281 PEAs

Required to Survey Respondents



Participation Highlights

Strategies shared by PEAs

Targeting PEAs for additional support

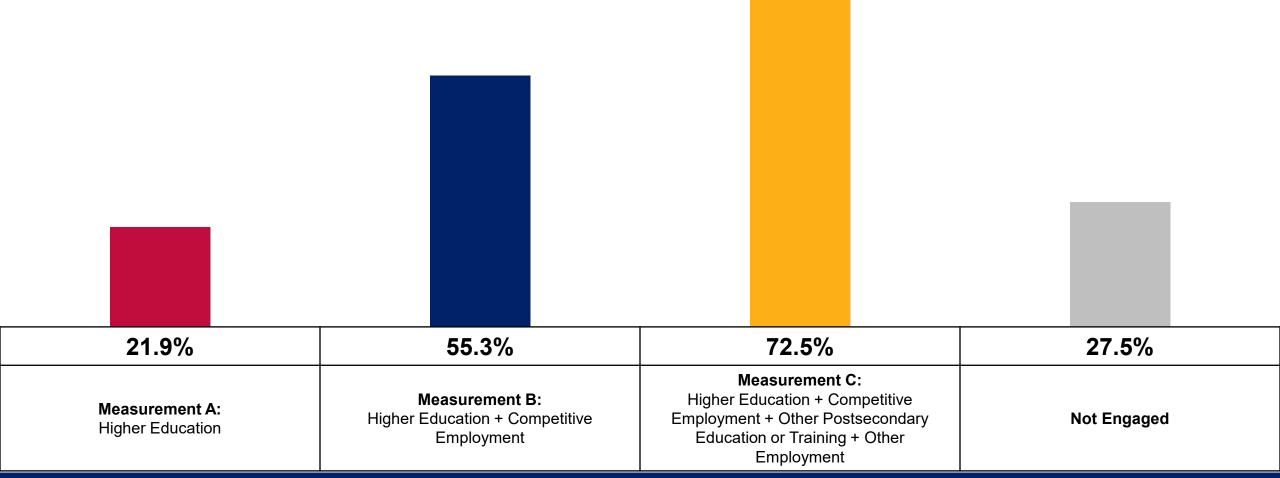
Providing resources, training, and data collection updates





Measurements A, B & C

Arizona IDEA Part B SPP/APR Indicator 14: Post School Outcomes for 2018-2019 School Year Exiters





Engagement Rates

6,660 responded for a 78.6% response rate

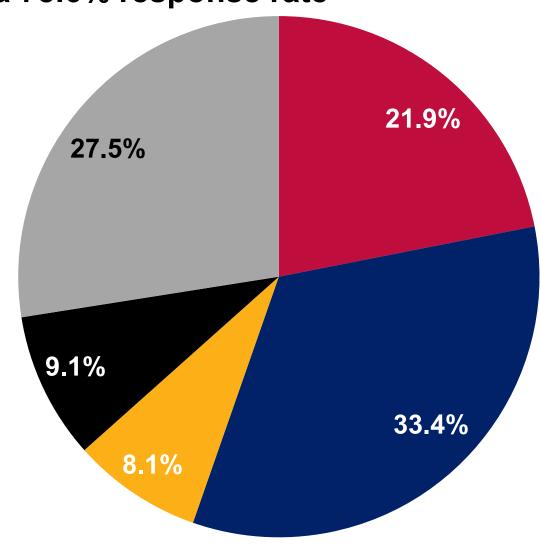


■Competitive Employment

Other Postsecondary Education or Training

■ Other Employment








Demographic Data

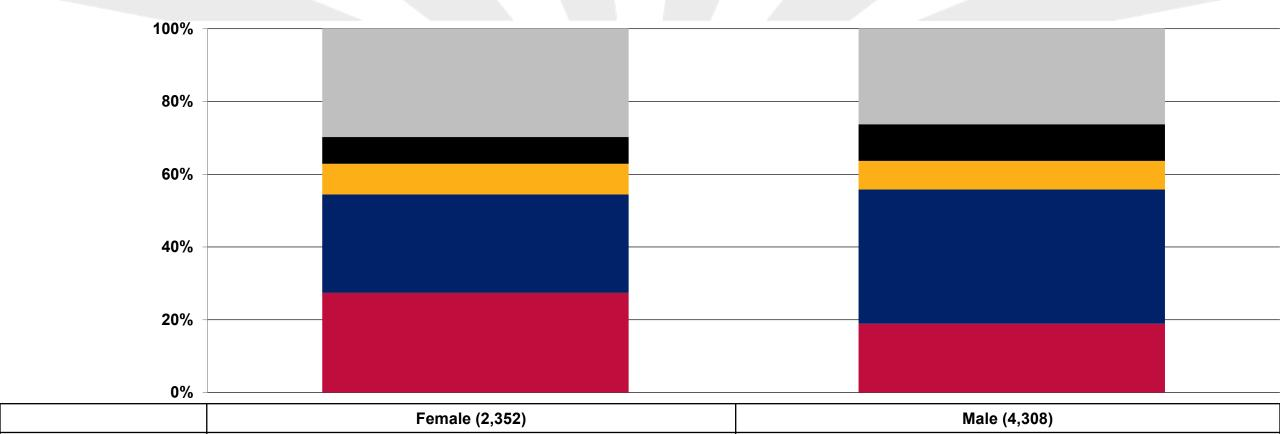
Understanding PSO demographic data

Data analysis strategies for PEAs





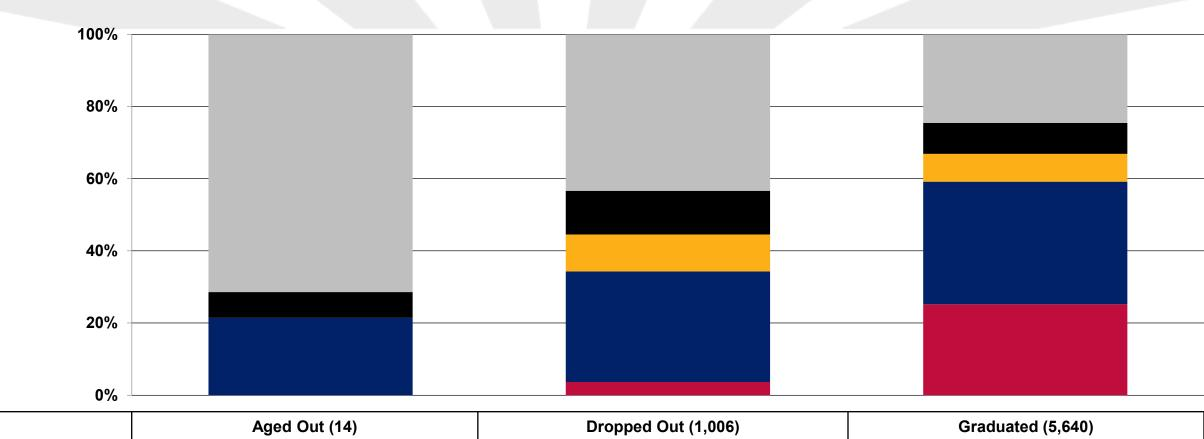
Gender Data



Not Engaged	29.8%	26.3%
Other Employment	7.4%	10.1%
Other Postsecondary Education or Training	8.4%	7.9%
Competitive Employment	27.1%	36.9%
Higher Education	27.4%	18.9%



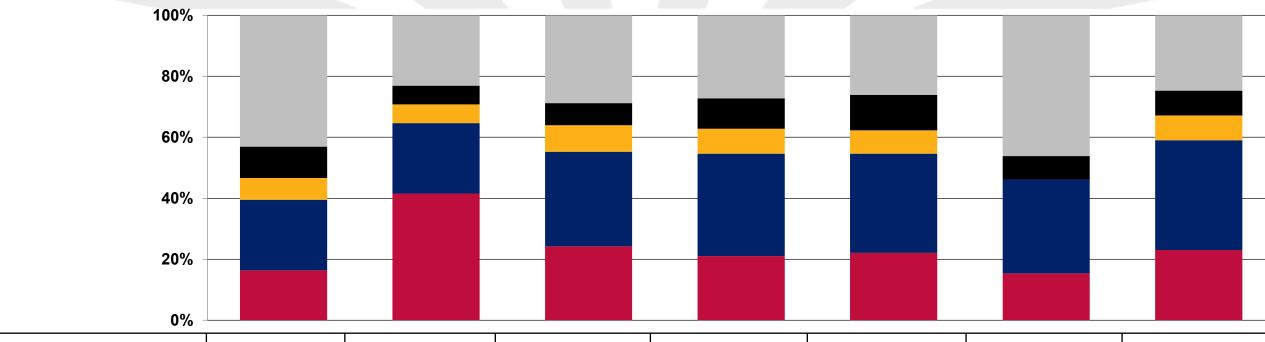




Not Engaged	71.4%	43.4%	24.6%
Other Employment	7.1%	12.1%	8.6%
Other Postsecondary Education or Training	0.0%	10.2%	7.7%
Competitive Employment	21.4%	30.6%	34.0%
Higher Education	0.0%	3.7%	25.2%



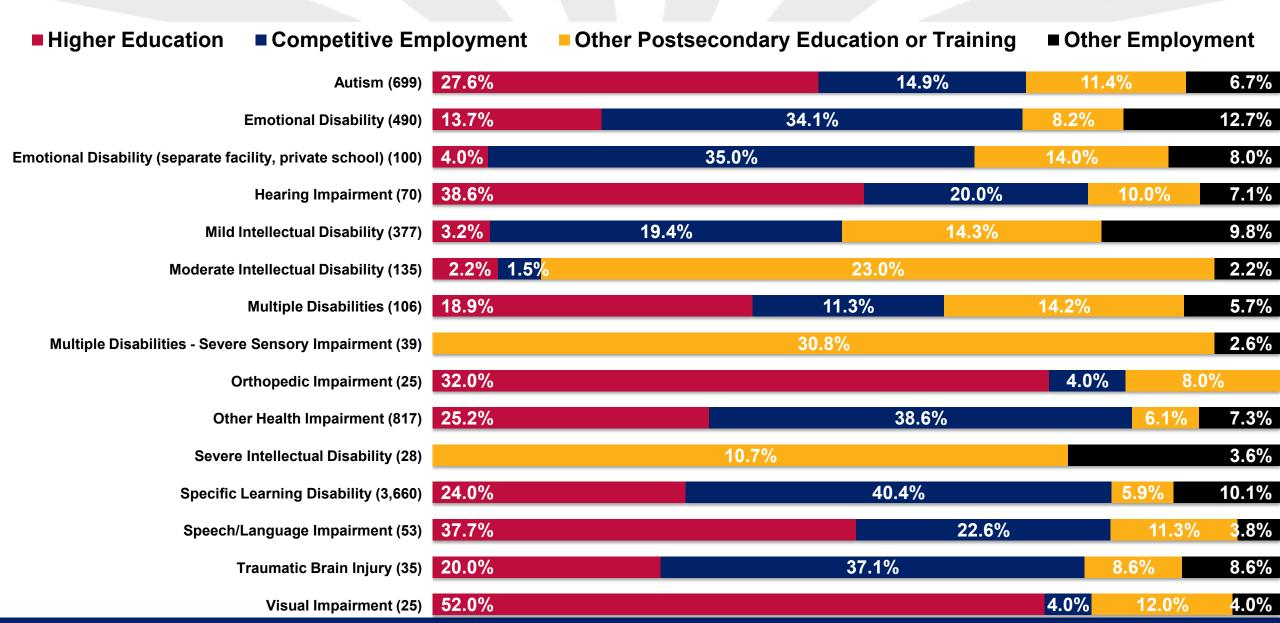
Race/Ethnicity Data



	American Indian or Alaskan Native (746)	Asian (65)	Black or African American (458)	Hispanic or Latino (2,865)	Multi-Racial (249)	Native Hawaiian or Other Pacific Islander (13)	White (2,534)
Not Engaged	43.1%	23.1%	28.8%	27.3%	26.1%	46.2%	24.7%
Other Employment	10.3%	6.2%	7.2%	9.9%	11.6%	7.7%	8.1%
Other Postsecondary Education or Training	7.1%	6.2%	8.7%	8.2%	7.6%	0.0%	8.1%
Competitive Employment	23.1%	23.1%	31.0%	33.6%	32.5%	30.8%	36.0%
Higher Education	16.4%	41.5%	24.2%	21.0%	22.1%	15.4%	23.0%



Disability Data (Extended Breakdown)





Engagement Highlights

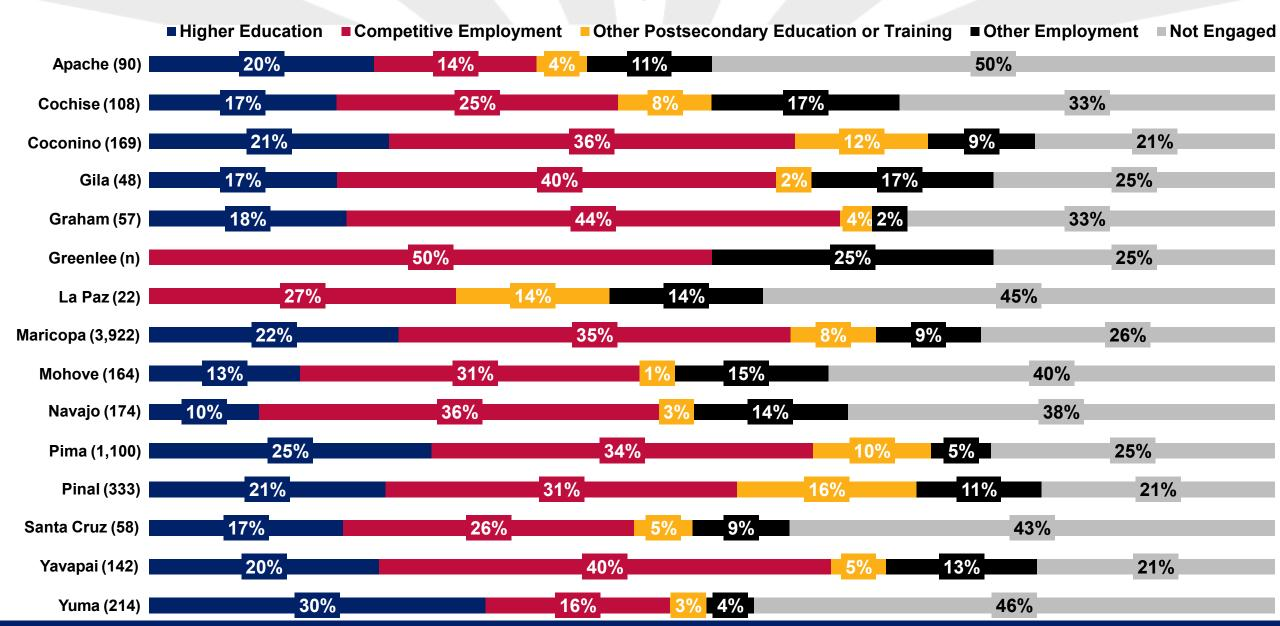
Stories and Strategies

Reported impact of COVID-19





County Data





Going Beyond Data Collection

What can PEAs do with their PSO data?

- Celebrate successes
- Share data with stakeholders
- Data-based decision making and action planning

How else does the Secondary Transition team use PSO data?

- Shape collaborative projects
- Enhance targeted training





Next Steps

What we're doing for the 2021 season:

- Focus Group meetings
- Keeping the optional COVID-19 question on the survey
- Enhanced targeted outreach
- Collaboration with Program Support and Monitoring
- Updating resources





Contact Information



Arizona Department of Education Exceptional Student Services

Special Projects Unit

Secondary Transition Team

ESSTransition@azed.gov

PSOInbox@azed.gov

1535 W. Jefferson St. Bin #24

Phoenix, AZ 85007

(602) 542-3855

Secondary Transition Website